# 

# **SEBR-10 Series**

Barometric Relief Dampers Horizontal Mount - Vertical Airflow Up

# Application

The SEBR-10 series is an eccentrically pivoted backdraft damper for low velocity systems. SEBR-10 series is a horizontally mounted damper and designed to allow vertical airflow up and prevent reverse airflow. On-blade counterweights are provided to fine tune start-to-open and full open blade operation. Ball bearings minimize friction.

#### **Recommended Applications**

- Gravity hood intake and exhaust
- Stairwell pressurization
- Room pressurization
- Ductwork outlets

#### **Poor Applications**

- Propeller fan outlets (high velocity)
- Centrifugal fan outlets (high velocity)
- Building pressurization (sensitive to wind)
- Pressure relief exceeding 0.3 in. wg (0.075 kPa)

# Ratings

#### **Back Pressure**

2.0 in. wg (0.5 kPa)

Start-to-Open Pressure

0.05 in. wg (.01 kPa)

#### Velocity

2,000 fpm (10.2 m/s)

#### Temperature

180°F (82°C)

## Construction

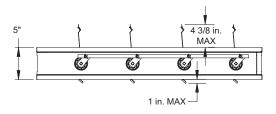
	Standard	Optional
Frame Material	316SS	-
Frame Thickness	16 ga. (1.5mm)	-
Frame Type	No Flang (SEBR-10)	-
	Flange on Discharge (SEBR-11)	-
	Flange on Intake (SEBR-12)	-
Blade Material	316SS	-
Blade Seal	TPE	None
Blade Thickness 20 ga. (1mm)		-
Axle	¾ in. (9.5mm) sq. 316SS	-
Axle Bearings	316SS with acetal races	-
Linkage Material	316SS	-
Jamb Seal	None	EPDM
Counterbalance	Blade mounted with adjustable	

## **Features**

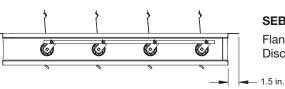
• Selectable start open from .05 to .30 in. wg (0.012 kPa - 0.075 kPa).



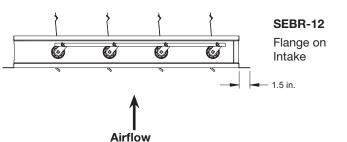
\*W & H dimensions furnished approximately 1/4 in. (6mm) undersize.



SEBR-10 No Flange



SEBR-11 Flange on Discharge



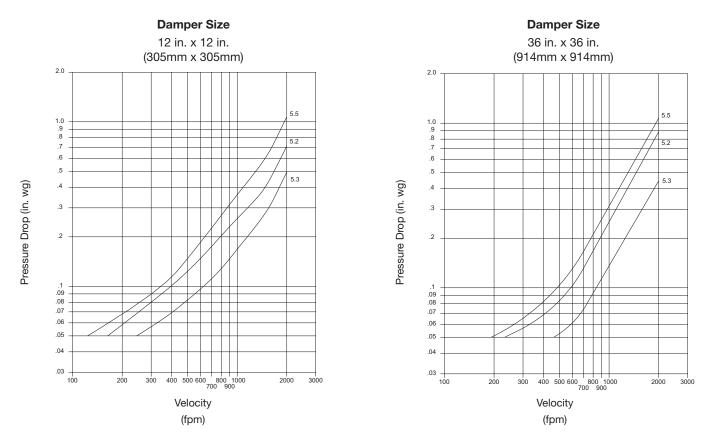
# **Size Limitations**

WxH	Minimum Size	Maximum Size	
VV X TI		Single Section	Multiple Sections
Inches	8 x 6	48 x 74	96 x 148
mm	203 x 152	1220 x 1880	2438 x 3759



Performance data results from testing a 12 in. x 12 in. and 36 in. x 36 in. (305mm x 305mm and 914mm x 914mm) in accordance with AMCA Standard 500-D using Figure 5.3 (fully ducted), 5.2 (ducted exhausting into an open area), and 5.5 (plenum mounted). All data has been corrected to represent standard air density at 0.075 lb/ft<sup>3</sup> (1.201 kg/m<sup>3</sup>).

Pressure drop data shown is based on minimum start open pressure. Higher start open pressure will result in different pressure drop.



### **Document Links**

#### Installation Instructions



Backdraft Catalog



Specifications



PO. Box 410 · Schofield, WI 54476-0410 · 715.359.6171 · greenheck.com

Copyright ® 2022 Greenheck Fan Corporation SEBR-10 Series, R9, May 2022 Greenheck Fan Corporation reserves the right to make product changes without notice

**Damper Product Selection Guide** 

Damper Warranty

